

Inspiration

Four veined stones unite in a contemporary porcelain design.
A flow of delicate shades dresses every space with elegance.

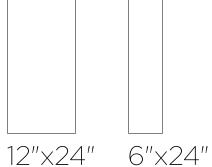
Range Colors Sizes & Finishes.

A travertine, a nordic stone, a quartzite and a sandstone become one in a new porcelain concept of pure beauty.

The flow of Stoneways veining conveys a relaxing

elegance perfect for any style. Stoneways is available in four different colors and two modular sizes, as well as a variety of mosaics and trims.

COLOR-BODY PORCELAIN TILES - RECTIFIED MATTE FINISH



decor

2"x2" Mosaic

on 12"x12" sheet

decor

1.3"x3.8" Herringbone

on 12"x14.5" sheet




VELVET

FLIGHT


NIGHT



Available in all colors



Available in all colors



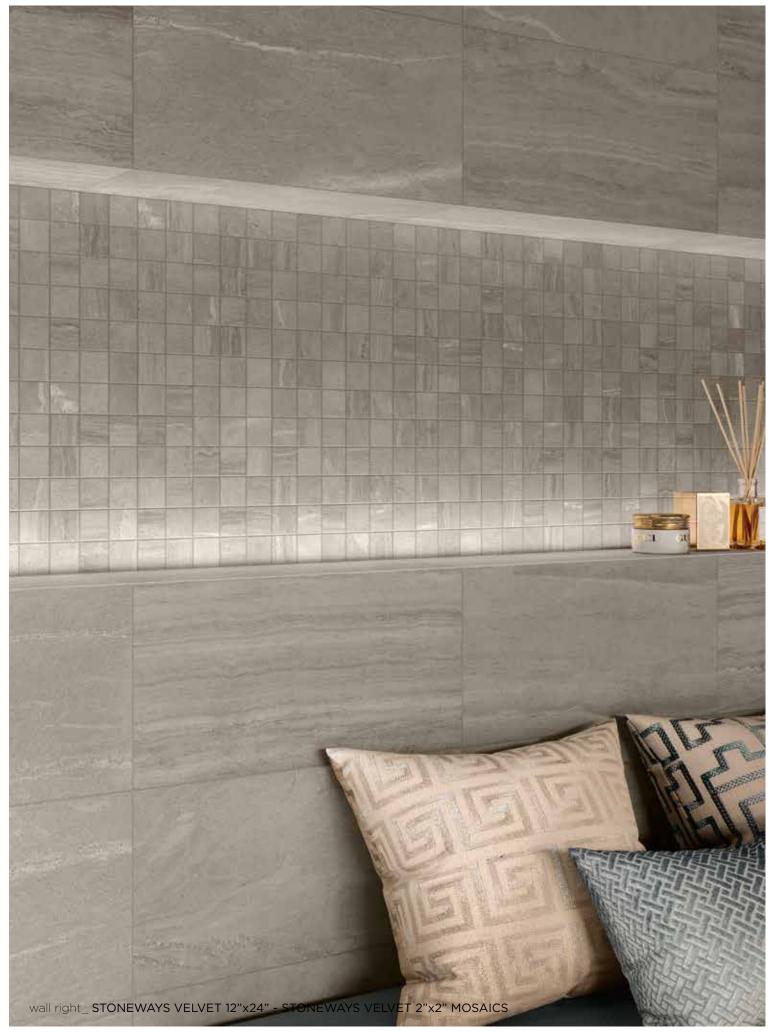


The elegance of grey shade


Velvet, with its soft and neutral beauty, enhances your project's style

wall Stoneways velvet 12"x24" - Stoneways Night 1.3"x3.8" Herringbone










Light and dark in a perfect match

Stoneways adorns your spaces with sophisticated and gentle movements




 $\label{eq:wall_stoneways} \begin{tabular}{l} wall_ STONEWAYS NIGHT 6"x24" \\ floor&stairs_ STONEWAYS SKY 12"x24" - STONEWAYS NIGHT 12"x24" \\ \end{tabular}$



Comfort through design

Let the natural warmth of flight grace your ambience with a refined flow

floor_ STONEWAYS FLIGHT 12"x24"





The dark dress of beauty

Timeless Natural appeal

wall_ STONEWAYS NIGHT 6"x24" floor_ STONEWAYS NIGHT 12"x24"





SKY





12"x24" 6"x24"

DECORS

2"x2" mosaic on 12"x12" sheet



1.3"x3.8" Herringbone on 12"x14.5" sheet

TRIMS



3"x24" Bullnose


6"x12" Covebase

FLIGHT





12"x24" 6"x24"





1.3"x3.8" Herringbone on 12"x14.5" sheet

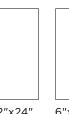
TRIMS

3"x24" Bullnose

6"x12" Covebase

NIGHT





12"x24" 6"x24"

DECORS

2"x2" mosaic

on 12"x12" sheet

1.3"x3.8" Herringbone on 12"x14.5" sheet

TRIMS

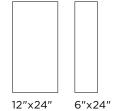





3"x24" Bullnose 6"x12" Covebase

VELVET



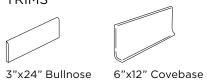












DECORS

SKY



2"x2" mosaic on 12"x12" sheet



1.3"x3.8" Herringbone on 12"x14.5" sheet

FLIGHT



2"x2" mosaic on 12"x12" sheet



1.3"x3.8" Herringbone on 12"x14.5" sheet

NIGHT



2"x2" mosaic on 12"x12" sheet



1.3"x3.8" Herringbone on 12"x14.5" sheet

VELVET



2"x2" mosaic on 12"x12" sheet



1.3"x3.8" Herringbone on 12"x14.5" sheet



COLOR-BODY PORCELAIN TILES RECTIFIED, ONE CALIBER

Color-body porcelain stoneware tiles are produced minimizing the color difference between the glaze and the body. Nevertheless, the design is visible only on the surface.

STONEWAYS

















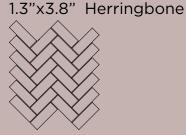




colors & sizes 12"x24" 6"x24" 6"x12" 153×610 MM 305x610 MM SKY FLIGHT **VELVET NIGHT**

Available in all colors

2"x2" mosaic



2"x2" mosaic on 12"x12" sheet

1.3"x3.8" Herringbone on 12"x14.5" sheet

All sizes are nominal. For actual size information please refer to page 28.

packaging

SIZE INCHES	мм	BOX PCS	SURFACE (SQF)	SURFACE (SQM)	WEIGTH (LBS)	WEIGTH (KG)	PALLET BOXES	SURFACE (SQF)	SURFACE (SQM)	WEIGTH (LBS)	WEIGTH (KG)
12"×24"	305x610	7	13.56	1.26	~55.56	~25.2	40	542.51	50.4	~2222.24	~1008
6"x24"	152×610	4	3,67	0,36	~15,88	~7,2	120	465	43.2	~1904.77	~864
2"x2" Mosaic	30x30	10 sheets	9.69	0.9	~39.68	-18	36	348.75	32.4	~1428.58	~648
1.3"x3.8" Herringbone	30x37	7 sheets	6.46	0.6	~26.45	~12	36	232.56	21.6	~952.20	~432





Pieces of the same shade value are very uniform and smooth in texture. They can be measured for small color differences and are in compliance with the color uniformity requirements of tables 6-10 (ANSI A137.1-2012)



Differences among pieces from the same

Slight Variation. Clearly distinguishable texture and/or pattern within similar colors.



Moderate Variation. While the colors and/or textures present on a single piece of tile will be indicative of the colors and/or texture to be expected on the other tiles, the amount of colors and/or texture on each piece may vary significantly. It is recommended

that the range be viewed before selection.



texture differences from tile to tile, so that one tile may have totally different colors and/or textures from that on other tiles. Thus, the final installation will be unique. It is recommended that the range be viewed before selection.

For information about installation and cleaning of Caesar products, please consult our general catalogue or the website www.caesarceramicsusa.com. Color reproductions may vary from actual products.

Caesar reserves the right to modify the products illustrated in this catalogue for reasons of production or to improve quality.

Samples are purely indicative. Packaging and weights may vary for production reasons. Contact our sales department when ordering. In case of running pattern installation, Caesar recommends a maximum 33% offset. Caesar warrants that our products meet or exceed the requirements of ANSI, specification ANSI A137.1: 2012, as shown in our Tile Performance Data sheets.

The excellence of Caesar USA porcelain stoneware

HEALTH AND

Porcelain stoneware is the best choice for those who care about health and safety. Porcelain's non-porous surface remains hygienic over time by avoiding the absorption of unwanted germs and bacteria. It's completely hypoallergenic, VOC free and won't emit harmful substances.

it is safe to use aggressive detergents although it's easy

Due to porcelain's non-absorbent properties.

to clean and resistant to staining.



ECO-FRIENDLY AND NONTOXIC: WON'T RELEASE HARMFUL SUBSTANCES



HYGIENIC AND SAFE



NO CHEMICAL WATERPROOFING AGENTS, PAINT, OR RESIN



FASY TO CLEAN AND STAIN RESISTANT

HEAT AND FIRE

Porcelain stoneware is naturally fireproof, and won't burn in the event of a fire. Even in intense heat porcelain maintains its shape and never releases toxins into the atmosphere.



HEAT RESISTANT



FIRE RESISTANT



RESISTANT TO SUN DAMAGE AND COLOR FADING



VERSATILITY AND SUSTAINABILITY

The choice of an eco-sustainable, durable and versatile material for floors and walls means a lot of benefits for the environment. Caesar USA porcelain stoneware is produced with non-exhaustible, natural, raw materials, that are easy to install, and, at the end of its long life, it is easy and cheap to dispose of 100% recyclable.



FULLY RECYCLABLE



PLASTIC FREE



EASY TO INSTALL



WATER AND DAMP RESISTANT



WIDE RANGE OF SIZES AND COLORS



BEAUTY & **DURABILITY**

Porcelain tiles remain as beautiful as the first day even when they are exposed to different types of stress. They resist scratches and abrasions and are able to withstand heavy loads. This mean it is a material suitable for driveways and high traffic places.



RESISTANT TO HOUSEHOLD AND INDUSTRIAL CHEMICALS



FROSTPROOF



LOAD BEARING AND STRESS RESISTANT



SCRATCH AND ABRASION RESISTANT



THERMAL SHOCK RESISTANT



RESISTANT TO SMOG AND POLLUTION



CLEANING PROCEDURES

FINAL CLEANING AFTER INSTALLATION

A few hours after grouting, as soon as the grout starts to dry and becomes opaque, sweep the floor. Within 48 hours from grouting and before the grout hardens definitively, wet the floor with an acid and buffered solution. Dilution depends on the type of surface (smooth or textured).

Spread the solution containing acid especially made for stoneware using a mop or a rotary brush for large surfaces, and featuring suitable discs, and let the solution work for a few minutes. Rinse with warm water and clean cloths and repeat several times until all stains and residues have been eliminated. Make sure to change rinsing water several times. Complete by

Prevent contact of the acid solution with other materials (metal, marble,

Epoxy-based grout cannot be cleaned when it has completely hardened other than mechanically with risks to the surface of the tiles. For more information and recommendations, consult the grout manufacturer. Care must be taken on inlayed, polished and anti-slip products; for the latter in particular, the use of a floor-washing machine combined with the action of an acid detergent helps reach the spaces between adjacent tiles and cleans them properly.

If such a cleaning procedure is not carried out, or if such cleaning is carried out too late, the grout residue creates an extremely absorbent film, which holds dirt, making the surface difficult to clean: in this case, Caesar ceramic USA, INC. will not be liable for any damage caused to the surface.

CLEANING AND CARE

If the cleaning rules after installation are followed, routine maintenance, i.e. everyday cleaning to remove dirt from traffic and general use of the tiled surface, is reasonably easy.

We would like to remind you that porcelain stoneware is a product with excellent technical features which allow for the highest grade of mechanical wear and resistance to acids (except for hydrofluoric acid and its derivatives) and alkalis, features which are added to a high aesthetic quality. Porcelain stoneware has a low absorption level, another intrinsic characteristic of the product. As detailed in the technical sheets, absorption levels are very low in the production process Caesar USA adopts, and all our products will achieve the best results for any kind of specific

Ordinary maintenance must be carried out using specialist detergents to remove stains but these detergents must not leave a wax, film or membrane

Rinsing well with plenty of clean water is a fundamental part of the cleaning

procedure, therefore we advise against the use of products which state that they "do not need rinsing"

We would like to inform you that, the above mentioned standards do not cover rubber stains (shoes, heels, mats, etc...) especially where these kinds of stains are frequent: therefore, Caesar USA will not be held liable for any such damage to the surface of these products. All types of surface of the Caesar USA range can be washed with clean water or water and up to 50% of bleach or alcohol.

We recommend periodical cleaning with basic products or a micro-foaming basic product for porcelain stoneware, followed by thorough rinsing and

HEAVY-DUTY CLEANING

Any stains or marks can be removed quite easily since porcelain stoneware has very low absorption properties and resists acids and bases. Depending on the type of stain, you can use:

- ACIDS for INORGANIC stains
- BASES for ORGANIC stains.
- SOLVENTS for SYNTHETIC stains

The use of common aggressive acids (such as muriatic acid for instance) must be avoided. These products remove residues of grout but also irreparably damage the grout within the joint. Also pay attention to all products containing HYDROFLUORIC ACID (HF) SINCE THEY IRREPARABLY DAMAGE ALL CERAMIC SURFACES.

The above suggestions are a result of research, laboratory tests and several years' experience. However, the cleaning features of the materials may vary significantly according to the different installation methods, conditions of use, types of surface and destination. As a general rule, the higher the anti-slip values of the tiles are, the greater cleaning inconveniences may arise. The professional operator in charge of maintenance and cleaning shall always check the surface condition before proceeding with any cleaning and/or maintenance operation (we would suggest to test some tiles before installation). Caesar USA declines any liability with reference to cleaning and maintenance operations in case of heavy conditions of use (such as mechanical workshop or spaces presenting oily residues or tire marks), bad installation work or wrong cleaning operations, it is agreed that Caesar USA shall not be liable for any event, damage or defect due to wrong installation of the tiles, faulty cleaning and maintenance operations or inadequate choice of the type of material to be laid or of the adhesives used in a certain destination of use.

25





FROM OUR PLANT....

The **brand new production facilities** in the USA are built in compliance with the most stringent standards in term of environmental protection, safety of workers and reduction of energy consumption.



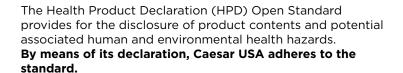
TO YOUR PROJECT.

By choosing Caesar Ceramics USA, the end user will be sure to purchase **durable**, **safe and green floor and wall tiles**: being extremely durable, they do not call for any chemical treatment, varnish or special detergent. They do not release dust or other substances, even when subject to high pedestrian traffic.



HPD

(Health Product Declaration®)





LEED

(Leadership in Energy and Environmental Design)

Caesar Ceramics USA is a member of US Green Building Council (USGBC).

The LEED program, promoted by the USGBC, is the most widely used green building rating system in the world. Available for virtually all building, community and home project types, LEED provides a framework to create healthy, highly efficient and cost-saving green buildings.

TILE PERFORMANCE DATA

COLOR-BODY PORCELAIN TILES - RECTIFIED

Classification in accordance with ANSI A137.1: 2012 (P1 class).

	TECHNICAL FEATURE	ASTM	VALUE REQUIRED ANSI A 137.1-2012	CAESAR AVERAGE VALUE
	Facial dimension	ASTM C-499	± 0,25% or ± 0,03 in	
-	Wedging	ASTM C-502	± 0,25% or ± 0,03 in	- - In accordance to ANSI A 137.1-2012
R A	Warpage diagonal	ASTM C-485	± 0,4% or ± 0,07 in	- In accordance to ANSI A 137.1-2012
↓	Warpage edge	ASTM C-485	$\pm~0.4\%$ or $\pm~0.05$ in	
+	Thickness	ASTM C-499	RANGE: 0,040 inch max (1 mm)	In accordance to ANSI A 137.1-2012
	Water absorption	ASTM C-373	≤ 0,5%	Passed "impervious tiles" Class P1
***************************************	Breaking strength	ASTM C-648	≥ 250 lbs (≥1113 N)	≥400 lbs
	Freeze thaw	ASTM C-1026	No damages	In accordance
	Chemical resistance	ASTM C-650	As reported	Unaffected
	MOHS hardness			6
	Dynamic Coefficient of Friction	1	0,42	In accordance

Average values referred to the last two years of production and related to the matte finish of the product.

Values relate to the matte finish of the product and to tests carried out by certified external laboratories, whose results are available upon request.

Be sure to use the same caliber tiles. Color reproductions may vary from actual products.

* Due to the intrinsic nature of porcelain stoneware tiles, please note that the coefficient of friction may vary within the same production lot or from one production lot to the other. Caesar products can become slippery when wet. We recommend to always keep the surface dry.

ACTUAL SIZES FOR RECTIFIED MATERIAL

NOMINAL SIZE	ММ	ACTUAL SIZE INCHES	ММ
24"x48"	610x1220	23 ^{15/32} "x47 ^{3/64} "	596x1195
24"x24"	610x610	23 ^{15/32} "x23 ^{15/32} "	596×596
12"x24"	305x610	11 ^{11/16} "x23 ^{15/32} "	297×596
6"x24"	152×610	5 ^{45/64} "x23 ^{15/32} "	145x596
8"x40"	203×1016	7 ^{23/32} "x39 ^{11/64} "	196x995

ACTUAL SIZES FOR RECTIFIED MATERIAL - 3/4" THICKNESS

NOMINAL SIZE INCHES	ММ	ACTUAL SIZE INCHES	ММ
24"x24"	610x610	23 ^{35/64} "x23 ^{35/64} "	598x598

ACTUAL SIZES FOR NON-RECTIFIED MATERIAL

NOMINAL SIZE INCHES	ММ	ACTUAL SIZE INCHES	ММ
12"x24"	305x610	11 ^{13/16} "x23 ^{47/64} "	300x603
8"x40"	203×1016	7 ^{7/8} "x39 ^{3/8} "	200x1000

STONEWAYS

Flowing elegance





CAESAR CERAMICS USA INC. 500 Wilson Pike Cir, Ste 127 Brentwood TN 37027-3261 Phone: +1 (732) 389 5757

fax: +1 (732) 389 8589

caesarceramicsusa.com