MIZUMI PATTERNS

1/2 x 1/2 Mini Mosaic (11.5mm x 11.5mm)




¹/₂ x 1 Mini Brick (11.5 mm x 25mm)




Martini (⁵/8 x 2) (16mm x 50mm)



¹/₂ x 4 Brick (11.5mm x 100mm)



Pompeii (1/2 x 1/2) (11.5mm x 11.5mm)



1 x 1 Mosaic (25mm x 25mm)



1 x 2 Brick (25mm x 50mm)



1 x 4 Brick (25mm x 100mm)



Material thickness: 6 mm • Color shown: Baby Blue • Finish shown: Natural



Mizumi [mi-**zu**-mi] *noun* origin: Japanese

1. *lake*

Lush color inspired by nature defines the Mizumi glass collection. The handmade, single-color glass tiles incorporate waves, bubbles and creases that capture and reflect light with a new level of sophistication. The Mizumi palette consists of 18 thoughtfully curated hues and three finishes that coordinate with commercial and residential spaces of many styles. The tile's smooth edge presents a clean and crisp installation.

70% post-consumer recycled glass content 🚳

Please visit LunadaBayTile.com for our complete product offerings, applications and installation instructions.



© 2014 Lunada Bay Tile. *All Rights Reserved*

BAYTILE

MIZUMI



Natural | Pearl | Silk Bright White



Natural | Pearl | Silk Baby Blue



Natural | Pearl | Silk Tea Leaf



Natural | Pearl | Silk Cloud



Natural | Pearl | Silk Vintage Green



Natural | Pearl | Silk Conifer



Warm Sand Available only in Pearl finish



Natural | Pearl | Silk Sunset



Natural | Pearl | Silk Pine



Natural | Pearl | Silk Shell



Natural | Pearl | Silk Taupe




Natural | Pearl | Silk Apricot



Natural | Pearl | Silk



Natural | Pearl | Silk French Blue




Natural | Pearl | Silk Murano Blue



Natural | Pearl | Silk Kentucky Blue



Natural | Pearl | Silk English Blue



Natural | Pearl | Silk Night Sky